

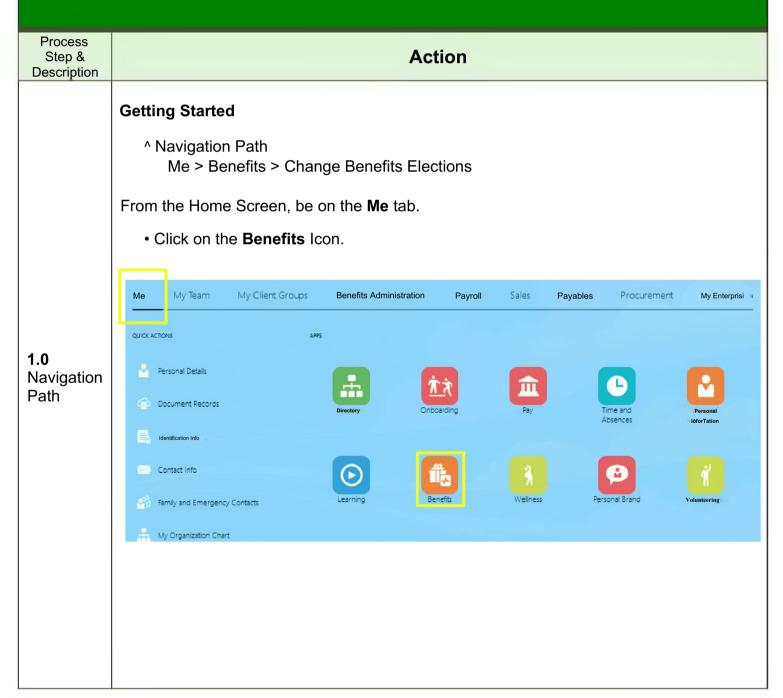
## Champlain College - Changing Your 403(b) Contribution in Oracle

The guide walks you through how to make changes to your 403(b) contribution.

## Walkthroughs:

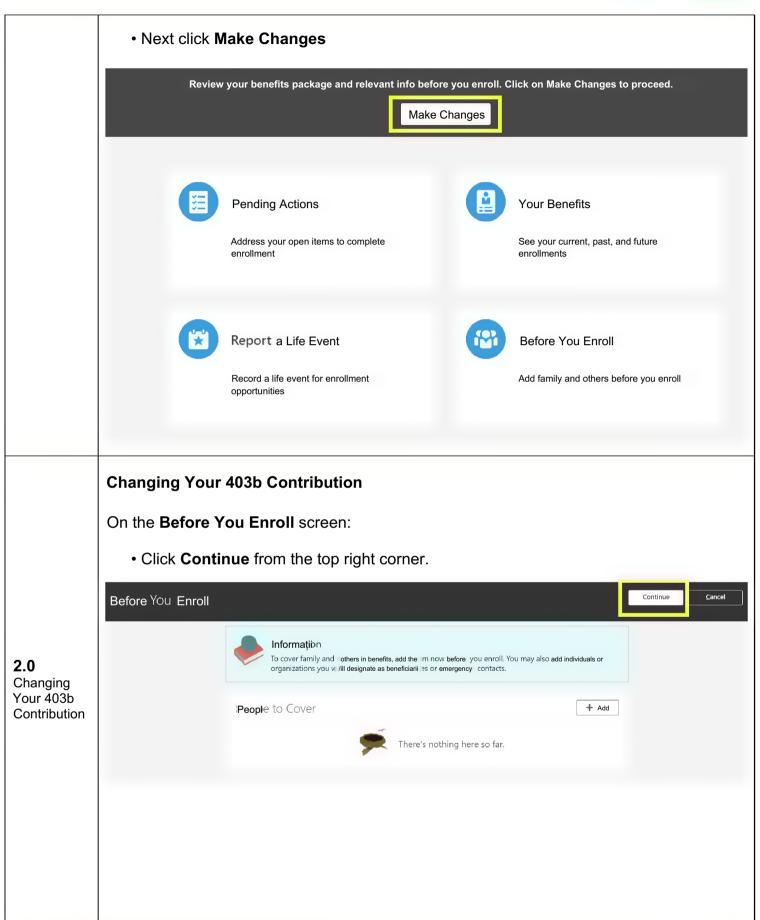
- 1.0 Navigation Path
- 2.0 Changing Your 403b Contribution

Audience: All



Created: 2/12/19 Revision: 06/30/2024





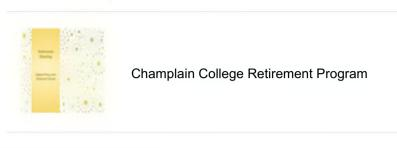
Created: 2/12/19 Revision: 06/30/2024



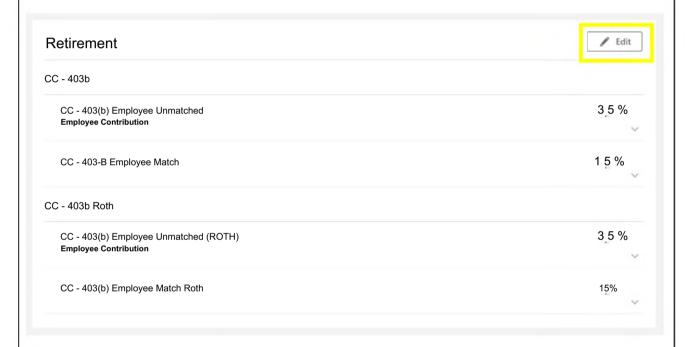


• Click the Champlain College Retirement Program from the list.

Note: If you are 50 years of age or older, you will have a second tile on this screen that enables you to add a "catch-up" amount in dollars to your retirement program.



On the next page, click Edit.





· Click the **pencil** icon to edit each contribution type you would like to edit or establish a contribution. CC - 403b CC - 403(b) Employee Unmatched 35%X M **Employee Contribution** Employee Contribution CC - 403-B Employee Match И CC - 403-B Employee Match Employee Contribution **Employer Contribution** 1.5 % CC - 403b Roth CC - 403(b) Employee Unmatched (ROTH) И **Employee Contribution** 35%X Employee Contribution CC -403(b) Employee Match Roth IX CC - 403(b) Employee Match Roth Employee Contribution **Employer Contribution** 1.5 %






• For each contribution type enter the *percentage* of pay that you would like to contribute.

**Note**: the employer match will not update until you submit your change in the following steps.

· Click OK.



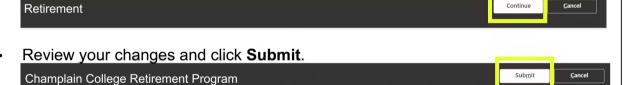
CC - 403-B Employee Match



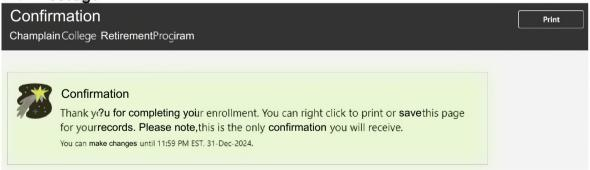
3 %

 Once you have updated each contribution type you wish to change, click Continue at the top of the page.

**Note**: your total per pay period cost and employer contributions will not update until it is submitted.



 The confirmation which means your change has processed will have a green box with message.



• You have now updated your contributions and they will be reflected in your pay check for the pay period during which you entered them. View the pay schedule.

If you have any questions, please contact Your Benefits Team at 802.443.5485 or <a href="mailto:benefits@gmhec.org">benefits@gmhec.org</a>.

To assign/edit beneficiaries and view your TIAA account, visit: <a href="https://www.tiaa.org/public/retire/enroll-now/champlain">https://www.tiaa.org/public/retire/enroll-now/champlain</a>

Created: 2/12/19 Revision: 06/30/2024